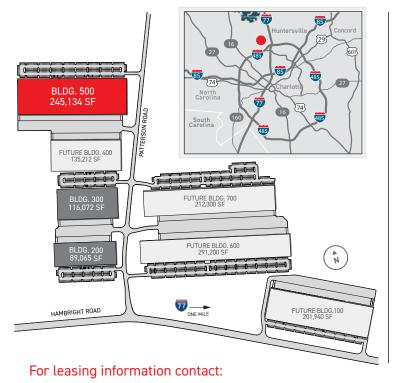
North Chase at The Park

Building 500

Up to 245,134 Sq. Ft. Available

11835 Patterson Road, Huntersville NC 28078





AVAILABLE FOR LEASE

Up to 245,134 Square Feet in Building 500 at North Chase at The Park

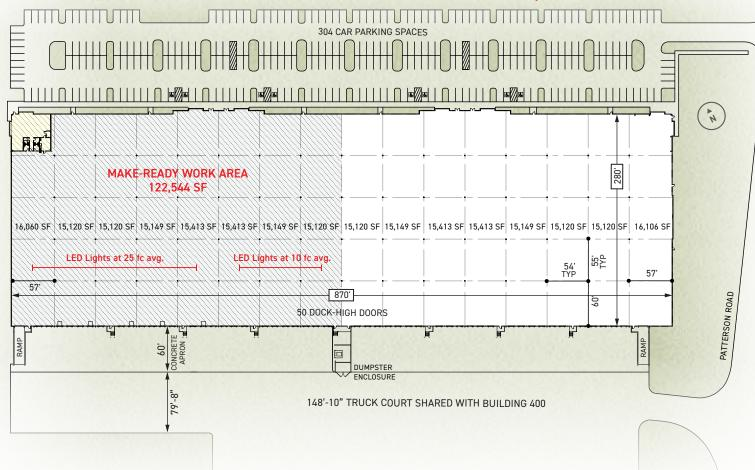
Convenient access to I-77 via Hambright Road Express Lanes

North Chase at The Park is McDonald's newest business park located in Huntersville, North Carolina. Construction has recently been completed on Phase I of the park that includes Buildings 200, 300 and 500, three rear-load manufacturing/distribution buildings totaling 450,271 square feet. Building 500 is 245,134 square feet and is suitable for a single tenant or demisable for multiple tenants. Four additional buildings are planned for future phases in the park.









North Chase at The Park

BUILDING 500 11835 PATTERSON ROAD HUNTERSVILLE NC 28078

Building Type: Rear-Load
Building Size: 245,134 Sq. Ft.
Dimensions: 870' W x 280' D

Construction: Architectural Tile-Up Concrete

Ceiling Height: 32' Clear

Column Spacing: 54' W x 55' D Typ; 60' D Staging Bay;

57' W End Bays

Electrical: 277/480 Volt, 3-Phase Service
Floor Slab: 6" Thick, 4,000 PSI Concrete
Dock Positions: 50 (9' x 10') Dock Highs;
2 (12' x 16') Ramped Drive-Ins

304 Car Parking Spaces

Truck Court: 149' D Truck Court (shared with

Building 400); 60' Concrete Apron

Sprinkler: ESFR System

Total Available - 245,134 Sq. Ft.

Make-Ready Work Completed in 122,544 Sq. Ft. - Move-In Ready

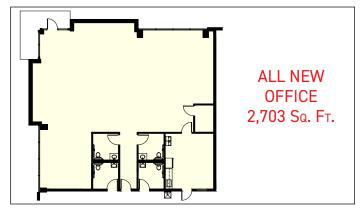
Office Area: 2,703 Sq. Ft.
Office Lighting: LED Fixtures

Warehouse Lighting: LED Fixtures; 5 bays at 25 fc avg.;

3 bays at 10 fc avg.

Dock Doors: Up to 26 (9' x 10') Dock Highs, 5 (35,000 lb.) Pit Levelers; 1 (12'x16')

Ramped Drive-In Door



Car Parking: